





Regional assessment of progress towards achieving SDG-9 industry-related targets

UNIDO Statistics Division





UNIDO and the 2030 Agenda



Inclusive and sustainable industrial development (ISID)

Sustainable Development Goal 9 (SDG 9)

- UNIDO's mission is to promote and accelerate inclusive and sustainable industrial development in Member States.
- "Inclusive" in this context means that industrial development must include all countries and all people, and offer equal opportunities and an equitable distribution of the benefits of industrialization to all stakeholders.
- "Sustainable" addresses the need to **decouple** the prosperity generated from industrial activities from excessive natural resource use and negative environmental impacts.

Build resilient infrastructure, promote inclusive and sustainable industrialization and foster innovation









- Inclusive and sustainable industrialization, together with innovation and infrastructure, can unleash dynamic and competitive economic forces that generate employment and income
- They play a key role in introducing and promoting know-how and new technologies, accelerating international trade and enabling the efficient use of resources



INFRASTRUCTURE

9.1.1 Proportion of the rural population who live within 2 km of an all-season road

9.1.2 Passenger and freight volumes, by mode of transport

9.a.1 Total official international support (official development assistance plus other official flows) to infrastructure

INNOVATION

9.c.1 Percentage of population covered by a mobile network, by technology

9.5.1 Research and development expenditure as a percentage of GDP9.5.2 Researchers (in full-time equivalent) per million inhabitants

9 INDUSTRY, INNOVATION AND INFRASTRUCTURE



SUSTAINABLE DEVELOPMENT GOALS

INDUSTRY

9.2.1 Manufacturing value added as a proportion of GDP and per capita9.2.2 Manufacturing employment as a proportion of total employment

9.3.1 Percentage share of small-scale industries in total industry value added 9.3.2 Percentage of small-scale industries with a loan or line of credit

9.4.1 CO2 emission per unit of value added

9.b.1 Percentage of medium and high-tech manufacturing value added in total value added





ISID and SDG 9 industry indicators

SDG 9 industry-related targets cover all three dimensions of sustainable development





Advancing economic competitiveness

- 9.2.1: Manufacturing value added as a proportion of GDP and per capita
- 9.b.1: Proportion of medium and high-tech industry value added in total value added

Creating shared prosperity

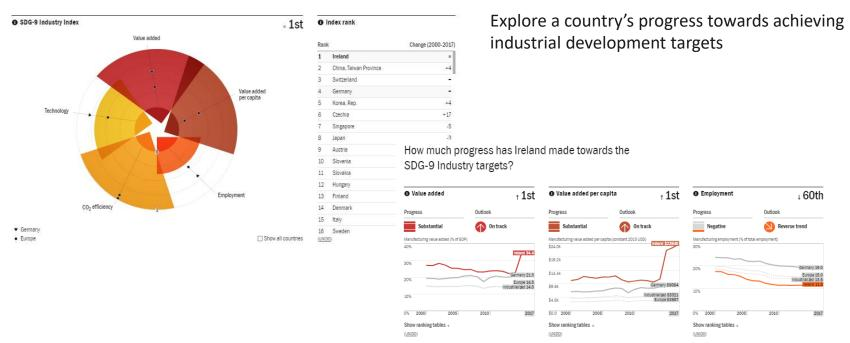
- 9.2.2: Manufacturing employment as a proportion of total employment
- 9.3.1: Proportion of small-scale industries in total industry value added
- 9.3.2: Proportion of small-scale industries with a loan or line of credit **Safeguarding the environment**
- 9.4.1: CO₂ emissions per unit of value added





UNIDO's SDG-9 Industry Tracker

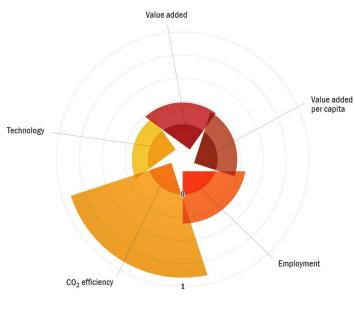
What drives SDG-9 Industry performance in Ireland?







UNIDO's SDG-9 Industry Index



SDG-9 Industry Index: Composite measure benchmarking countries' performance towards SDG-9 industry-related targets

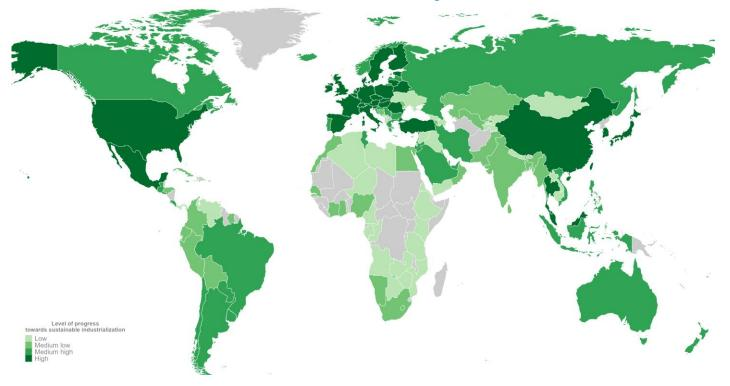
dded ita

- The SDG-9 Industry Index
 Captures 5 industry-related indicators of Goal 9 (9.2.1, 9.2.2, 9.4.1, 9.b.1)
 - Is one single measure comprising of various dimensions
 - Is a great tool for increasing awareness and gaining attention of broader audience
- Composite measures are thus better invitations to closer investigation of their components





UNIDO's SDG-9 Industry Index 2019







UNIDO's SDG-9 Industry Progress and Outlook

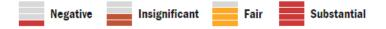
SDG Targets	Indicators
9.2 Promote inclusive and sustainable industrialization and, by 2030, significantly raise industry's share of employment and gross domestic product, in line with national circumstances, and double its share in least developed countries	 9.2.1 Manufacturing value added (share in GDP, per capita) 9.2.2 Manufacturing employment, in percent to total employment

Progress and Outlook:

Tracking country progress towards achieving SDG-9 targets by 2030

Progress: How much progress has been made since 2000?

- Based on existing data from 2000 until now
 - Evaluate country progress with respect to the SDG region
 - LDCs: double their share as indicated in 9.2 target



Outlook: How likely will the targets be achieved by 2030?

• Forecasting country data series until 2030



Accelerate progress







UNIDO Industrial Analytics Platform (IAP)

The Industrial Analytics Platform (IAP) provides novel insights into industrial development around the world

- **DATA EXPLORER**: An innovative way to explore industrial indicators that aggregates trade and manufacturing data under a single domain
- ARTICLES: Data-driven, accessible to a nontechnical audiences, addressing policy issues and setting the scene for communicating on technical topics of industrialization

Industrial Analytics Platform







COVID-19, lockdowns and international trade: Evidence from firm-level data

Circular Economy to fight climate change: Are countries walking the talk?

Harnessing the power of data for inclusive and sustainable industrial development

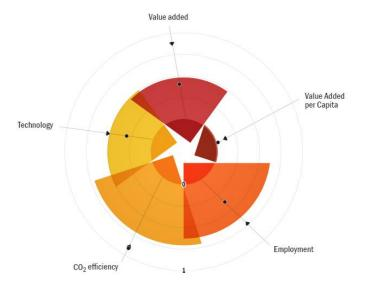






SDG-9 Industry Tracker

What drives SDG-9 Industry performance and how much progress has been made towards the SDG-9 Industry targets?

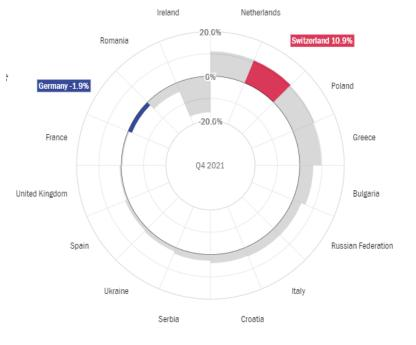






Quarterly Production Tracker

Which industry is the driving force behind current manufacturing performance?









THANK YOU!