How to capture concepts of food safety in statistical terms: a framework for general definitions

Ana Martinez Palou - Eurostat



Food safety statistics

→ Introduction → Scope → Approach

> Food and Agricultural Statistics in Europe - Geneva 2-4 July 2003



ES

Introduction

Historical context of crisis

- → 2000: White paper on food safety
- → 2001: CEIES meeting
- → Regulation 1257/1999: rural development
- → March 2002: Eurostat Unit F5



Food and Agricultural Statistics in Europe - Geneva 2-4 July 2003



Slide 3 of 18



Consumer's protection: Legal framework

Article 153 of the Treaty
Regulation 178/2002:
European Food Safety Agency
procedures
Regulation 1257/1999: rural development
improve product quality



Food and Agricultural Statistics in Europe - Geneva 2-4 July 2003

5

Food safety statistics

- Quantitative evaluation of data on the safety of products
 - Food + feed
 - Production intra-EU + imports
 - \Rightarrow across time and space
 - access to population: physical and financial



ES

Slide 6 of 18

Fields covered

Security of supply
Food safety
Products with distinctive marks
Contact materials



Food and Agricultural Statistics in Europe - Geneva 2-4 July 2003



ES

Slide 7 of 18

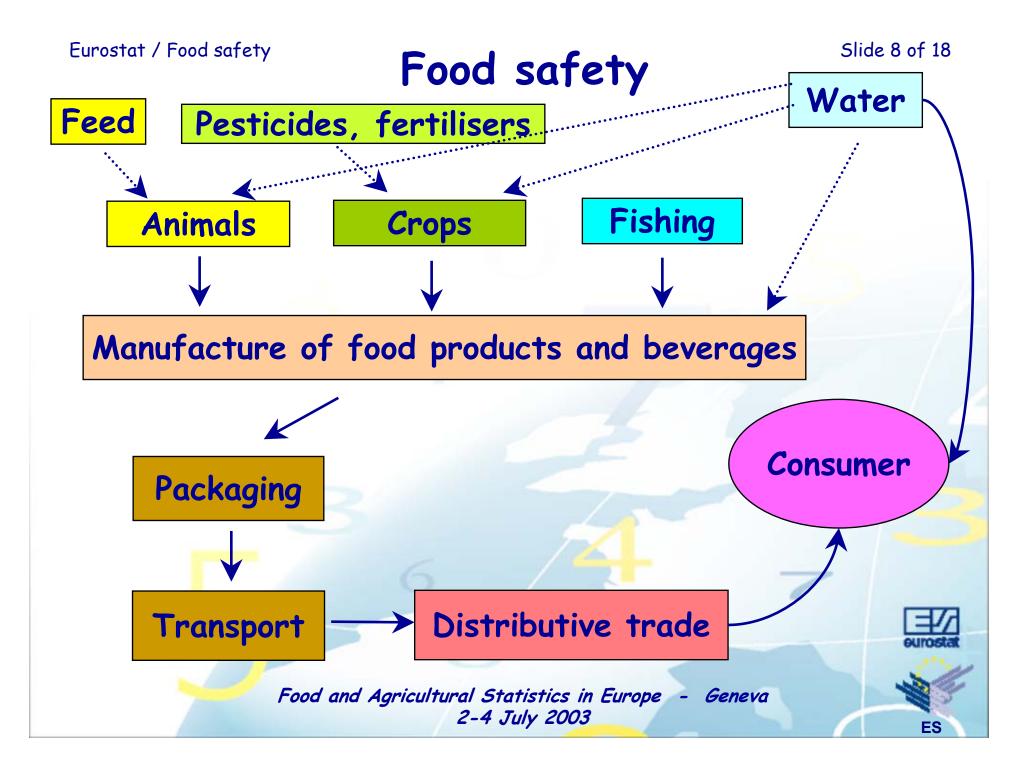
Security of supply

→ Sources \Rightarrow seeds 🌣 water 🌣 energy ☆ lack of risk Availability of the offer Access to the population





ES



Qualitative approach

- Production standards
- Labelled production
- Unfit production
- Contact materials
- → Traceability
- Impact of the food chain



ES

Products with distinctive marks



Protected Designation of Origin (PDO) Protected Geographical Information (PGI) Traditional Speciality Guaranteed (TSG) Organic farming GMO



ES

Approach: Actions 2002/2003

- Make an inventory of EU legal acts related to food safety issues
- Make an inventory of data available and the related methodology



ES

Inventory of data

- Wide set of organisations concerned:
 \$\phi\$ statistical office
 - ministry of agriculture
 - ☆ ministry of health
 - national food agencies
 - ¢ etc.
- Replies received from 10 EU countries and 9
 Candidate Countries
- Statistical and administrative data

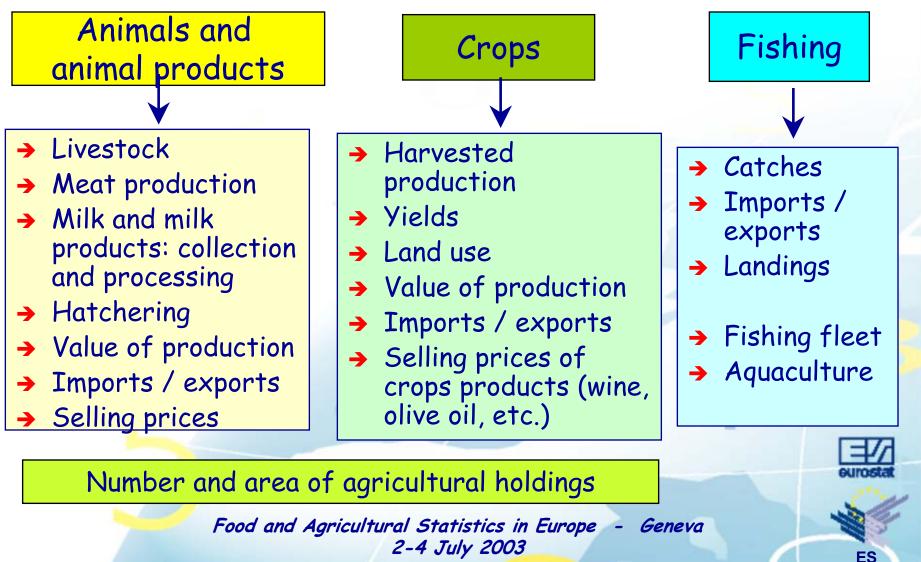


Eurostat / Food safety

Slide 13 of 18

Inventory of data: Primary production

Statistical information



Eurostat / Food safety

Slide 14 of 18

Inventory of data: Qualitative approach DG SANCO

Controls and monitoring

Animals and animal products

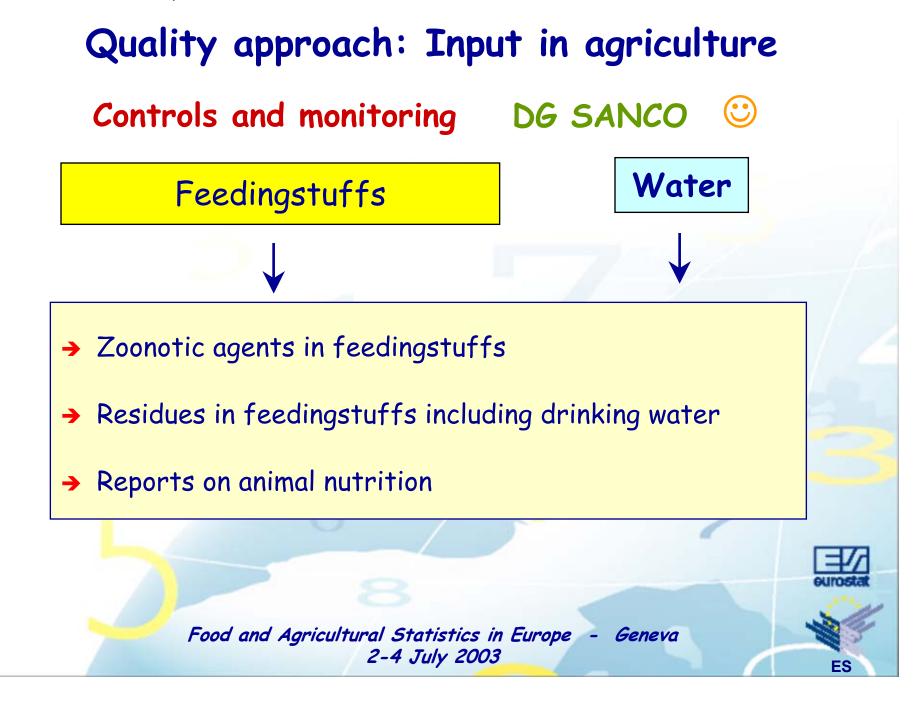
- → SHFIT: Veterinary controls at the borders
- Zoonotic agents in animals
- → ADNS: Animal Disease Notification
- → Residues in animals and animal products
- → ANIMO: Movements of live animals
- → BSE testing

Pesticide residues on cereals and products of plant origin, fruit and vegetables

Crops

Europhyt: Plant Health Information





Eurostat / Food safety

Slide 16 of 18

Food chain: manufacture of food products
Quality aspects DG SANCO ©

- → RASFF: Rapid Alert System for Food
- → Zoonotic agents in food
- → Control programme on food
- Pesticide residues on cereals and products of

plant origin, fruit and vegetables



Slide 17 of 18

Actions 2002/2003

Create a data base

Define indicators



ES

Actions 2004/2005

- Propose a common methodology and identify areas for improvement
- Task forces on identified priority areas:
 - \Leftrightarrow controls
 - products with distinctive marks
 - ☆ food consumption
 - risk assessment

