## **Assessment reports**

TFIAM/CIAM - 2014

Joint EMEP/WGE - 2015?

- Planning?
- Formal reports or English only?
- How to involve the parties?

# 1. TFIAM/CIAM - Assessment report of the amended Gothenburg Protocol

Information needed for future evaluations

- 1. Assumed trends in activities and emissions per country
- 2. Impacts of the amened Protocol = Guidance doc.
- 3. Technological measures, remaining potential, long term outlook

Annex: 2012/2013 methodologies

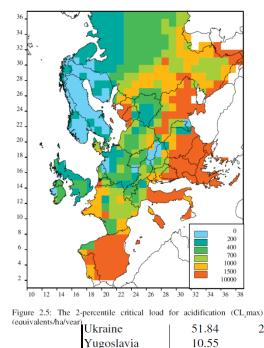
## Example: IIASA-report 1999

#### Integrated Assessment Modelling for the Protocol to Abate Acidification, Eutrophication and Ground-level Ozone in Europe

|             | Population | GDP      | Total       | Passenger  | Motorcycles | Heavy duty |
|-------------|------------|----------|-------------|------------|-------------|------------|
|             |            | [billion | primary     | cars and   |             | vehicles   |
|             | [millions] | EURO]    | energy [PJ] | LDV [1000] | [1000]      | [1000]     |
| Austria     | 7.72       | 101.9    | 1242        | 3167       | 535         | 86         |
| Belgium     | 9.96       | 131.1    | 1907        | 3966       | 515         | 157        |
| Denmark     | 5.14       | 69.3     | 731         | 1833       | 181         | 71         |
| Finland     | 4.99       | 63.9     | 1233        | 2131       | 170         | 67         |
| France      | 56.42      | 775.5    | 9122        | 26580      | 3879        | 532        |
| Germany     | 79.37      | 1006.7   | 14534       | 36287      | 4282        | 1335       |
| Greece      | 10.12      | 72.9     | 923         | 2221       | 489         | 190        |
| Ireland     | 3.51       | 31.5     | 409         | 940        | 15          | 26         |
| Italy       | 57.66      | 739.4    | 6676        | 27765      | 4221        | 1032       |
| Luxembourg  | 0.38       | 6.8      | 122         | 191        | 10          | 6          |
| Netherlands | 14.95      | 187.7    | 2737        | 5716       | 955         | 170        |
| Portugal    | 9.36       | 78.4     | 699         | 2462       | 1849        | 587        |
| Spain       | 38.96      | 362.4    | 3612        | 13106      | 2870        | 1025       |
| -           | 1          |          |             | 1          |             | 10         |

103378

6262.8

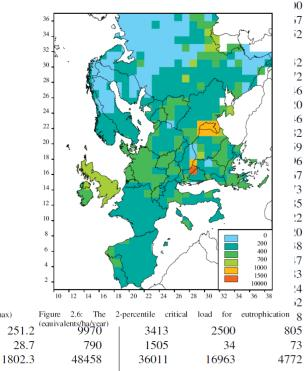


Non-EU

Total

311.39

675.89



188671

38985

10624

Markus Amann Imrich Bertok Janusz Cofala Frantisek Gyarfas Chris Heyes Zbigniew Klimont Wolfgang Schöpp

## Joint assessment report EMEP/WGE

### **Examples:**


- EMEP Assessment report 2004
  - Backward looking: what has been achieved?
  - Part A European wide assessment by Centres
  - Part B National assessments

#### • IPCC – Assessment reports

- Descibe latest knowledge on sources, impacts, scenarios and measures
- Policy relevance of changes in science
- Selected topics ? .... Lead authors

## Examples

## 2004



Edited by Gun Lövblad, Leonor Tarrasón, Kjetil Tørseth and Sergey Dutchak

Review of the Gothenburg Protocol

Task Force on Integrated Assessment Modelling of the UNECE Convention on Long-range Transboundary Air Pollution and the Centre for Integrated Assessment Modelling



2007

