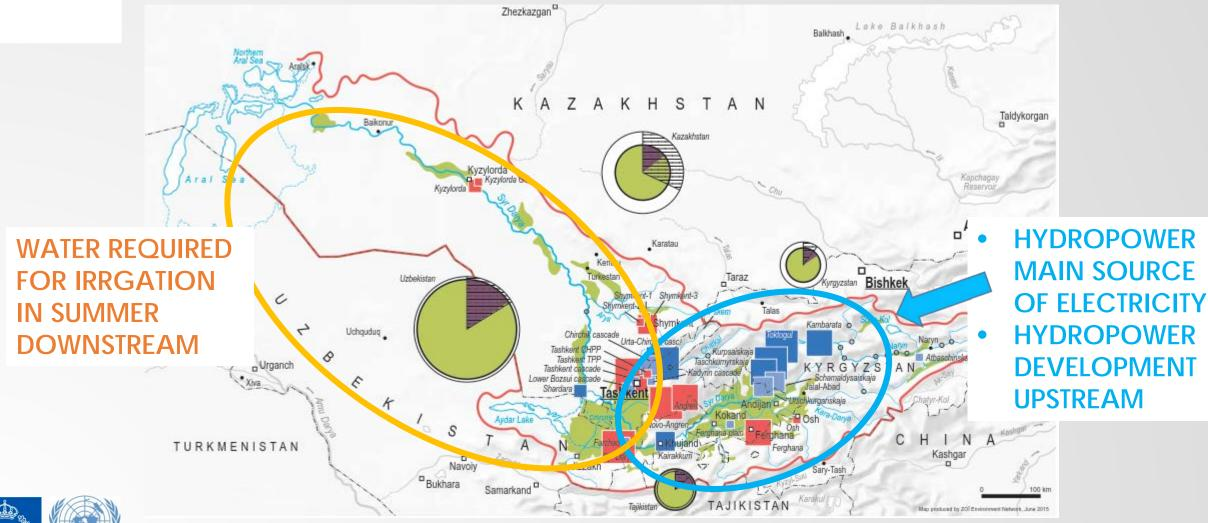
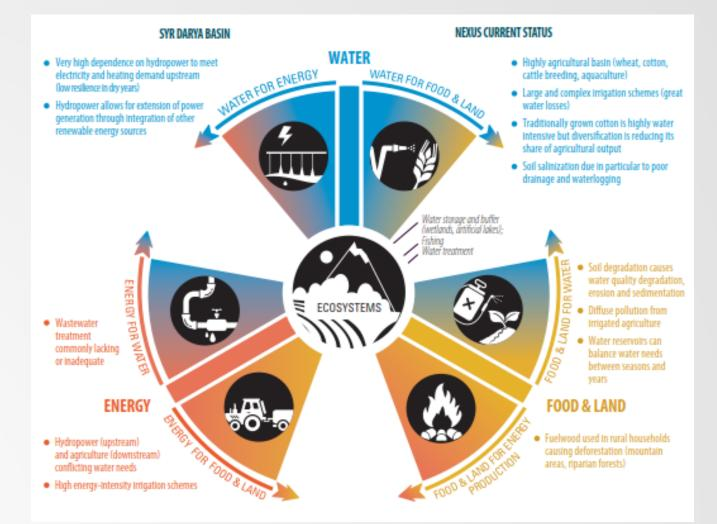
ACTIVITIES IN THE SYR DARYA RIVER BASIN





NEXUS INTERLINKAGES IN THE SYR DARYA RIVER BASIN





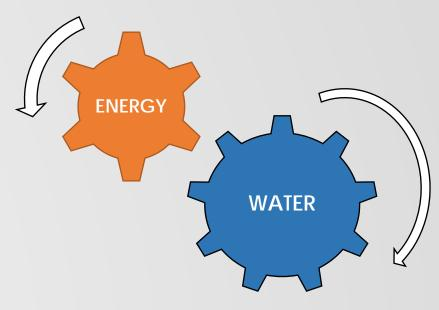
SUSTAINABLE ENERGY FORUM, BAKU - 2016

11/10/2016

INTEGRATED WATER-ENERGY ANALYSIS - BASIS FOR IDENTIFYING OPPORTUNITIES

Development of a **multi-country power systems model** focusing on the electricity generation facilities located in the Syr Darya River Basin.

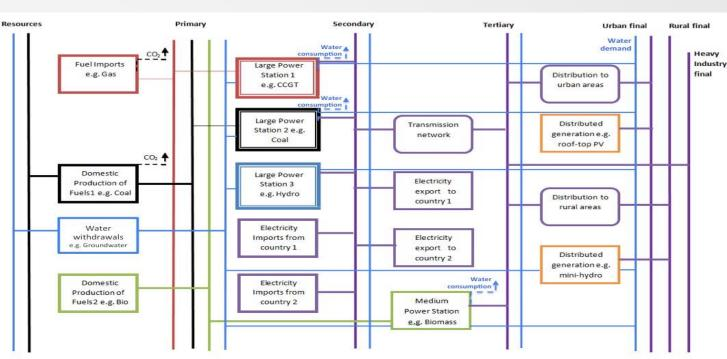
- Investigate the dependencies between the Syr Darya water resources and the power systems sector;
- Study the trade dynamic-response of the multi-country energy system under different scenarios for the power systems in the region;
- Identify opportunities for cooperation through the integrated analysis of the power systems of the four riparian countries;
- Assess the impact of the diversification of the power generation mix through the expansion of non-hydro renewable energy technologies;
- Understand how aligned energy efficiency efforts can enhance regional energy security.





MULTI-COUNTRY POWER SECTOR ANALYSIS - BASIS FOR IDENTIFYING OPPORTUNITIES

The model for the power systems of the riparian countries took into account...



- Electricity demand of the SRB countries;
- Regional fuel costs for electricity generation, projected according to WEO (2015);
- Countries' load profile based on monthly electricity consumption for 2014;
- Existing and planned electricity generation facilities;
- Kazakhstan Green Strategy 2050;
- CO₂ emission factors;
- Electricity trade in the region based on historical data.





SCENARIOS

Baseline Scenario

Energy Efficiency (EE)

Expansion of Renewable Energy Technologies (RET)

SUSTAINABLE ENERGY FORUM, BAKU - 2016

11/10/2016



SCENARIOS – ENERGY EFFICIENCY (EE)

EE measures

- Kyrgyzstan
- n Decrease of T&D losses
 - Measures impacting the Residential sector: use of energy efficient appliances (refrigerators) and shift of 10% of electricity use to gas for space heating in winter.
- Kazakhstan Decrease of T&D losses

Tajikistan

- Decrease of T&D losses
- Increase of pumping efficiency in agriculture, affecting summer demand;

Uzbekistan

- n Decrease of T&D losses
 - Increase of pumping efficiency in agriculture;
 - Shift to efficient lighting options (ILBs to CFLs)





SCENARIOS – RENEWABLE ENERGY TECHNOLOGIES (RET)

RET targets

- **Kyrgyzstan** 20% generation from wind and solar photovoltaic (PV) power plants by 2030
- Kazakhstan-40% generation from renewable
energy sources (hydro, wind, PV) and
nuclear power by 2030
- Tajikistan-20% generation from wind power and
photovoltaic (PV) plants by 2030
- Uzbekistan 20% generation from wind power, photovoltaic (PV), and hydropower plants by 2030

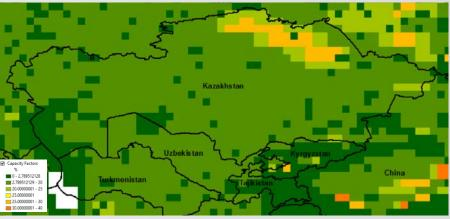
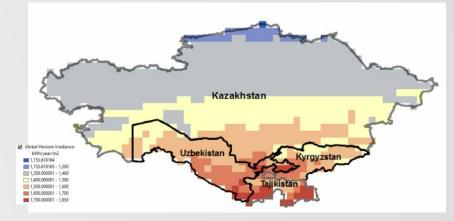


Figure 10. Estimated geospatial distribution of wind capacity factors for Kazakhstan, Uzbekistan, Tajikistan and Kyrgyzstan (Siyal et. al., 2015 and Mentis et. al., 2015)).



Global Horizon Irradiance for Kazakhstan, Kyrgyzstan, Uzbekistan and Tajikistan (developed from (NASA, 2008).


11/10/2016



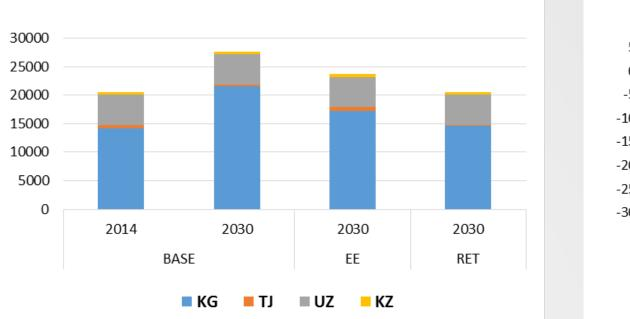
SCENARIO ANALYSIS

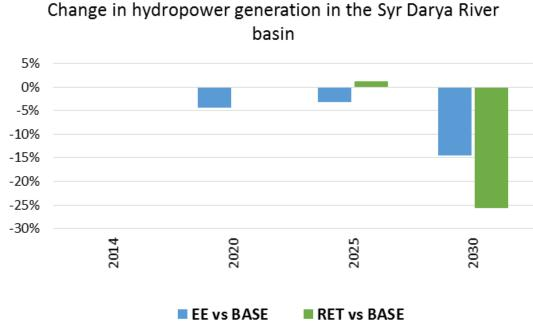
The scenario analysis will focus on the role of hydropower generation in the Syr Darya River basin to investigate:

- how EE and RET can impact the development of hydropower infrastructure in the basin and in the region;
- the impact on the dynamics of electricity trade in the region.



HYDROPOWER GENERATION IN THE SYR DARYA RIVER BASIN: SCENARIO COMPARISON

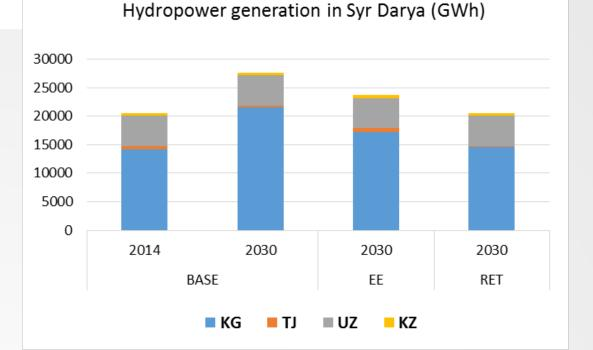


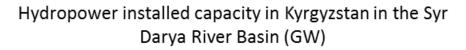


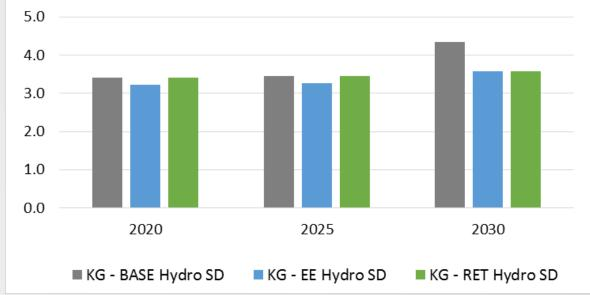
Hydropower generation in Syr Darya (GWh)

Both EE and RET scenarios suggest a decrease in dependence from hydropower production in the Syr Darya basin;

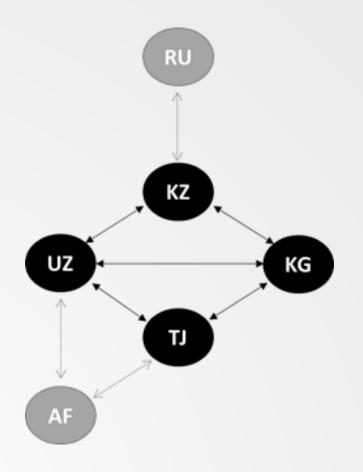
HYDROPOWER GENERATION IN THE SYR DARYA RIVER BASIN: SCENARIO COMPARISON







- Both EE and RET scenarios suggest a decrease in dependence from hydropower production in the Syr Darya basin;
- For Kyrgyzstan, the EE measures lessen the requirements for earlier investments in hydropower infrastructure in the basin; while the deployment of non-hydro RET to 20% of generation by 2030, proves to have a similar effect than the implementation of EE measures.



REPRESENTATION OF ELECTRICITY TRADE

- Electricity trade was represented based on historical data and on the inventory of existing interconnectors between the countries (FICHTNER, 2012; WB, 2011; MERCADOS, 2010; KEGOC Annual Reports 2009-2015).
- In the EE and RET scenarios, trade was allowed between all countries for the period 2021-2030.
- Trade with non-riparian countries, not modelled in this exercise (Russia and Afghanistan), was constrained through the definition of lower and upper limits.

20.00

15.00

10.00

5.00

0.00

-5.00

-10.00

-15.00

-20.00

-25.00

Net Imports (PJ) - Baseline Scenario

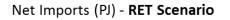


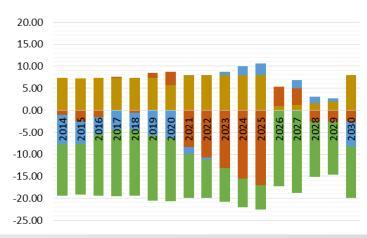
- Tajikistan role as net exporter and Kazakhstan net importer;
- Kyrgyzstan and Uzbekistan changing role in trade;



Net Imports (PJ) - EE Scenario

- Tajikistan role as net exporter and Kazakhstan net importer;
- Kyrgyzstan as net exporter throughout all period in comparison to the baseline;
- Uzbekistan decrease in exports due to lower demands of neighbouring countries.

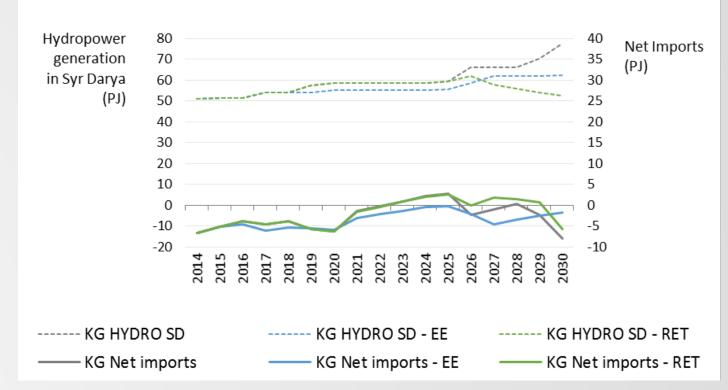


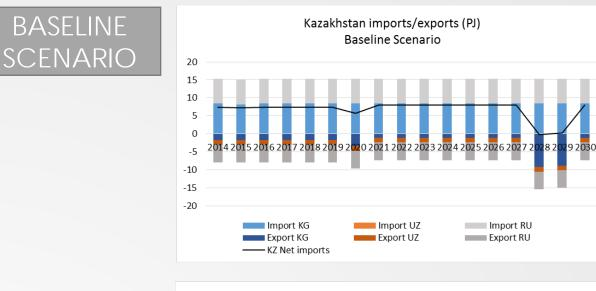


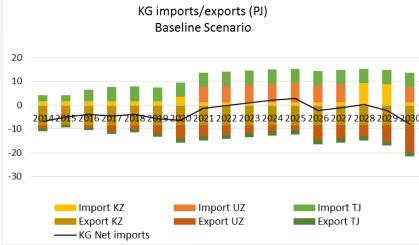
- Tajikistan role as net exporter and Kazakhstan net importer;
- Increased %RET in Kazakhstan reduce the import requirements from 2026;
 - Similarly to the baseline, electricity flowing to Kyrgyzstan results in a lower cost option to fossil fuel or hydropower development.
- Low gas prices in Uzbekistan enhance electricity exports.

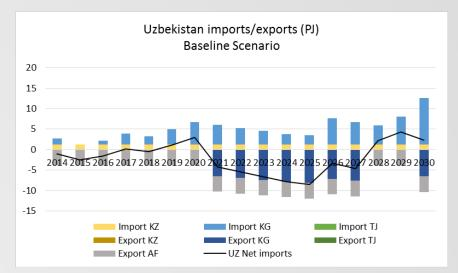
The comparison between hydropower generation and net imports in Kyrgyzstan indicates:

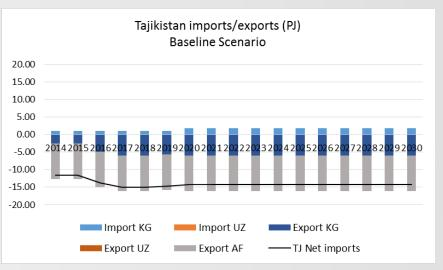
- Higher hydropower generation in the Syr Darya basin is linked to increased export capacity (Baseline and EE);
- A negative export balance matches increased import requirements.

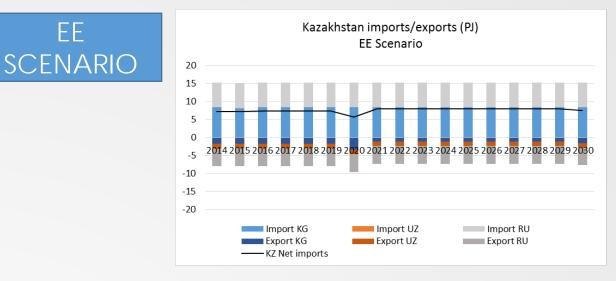




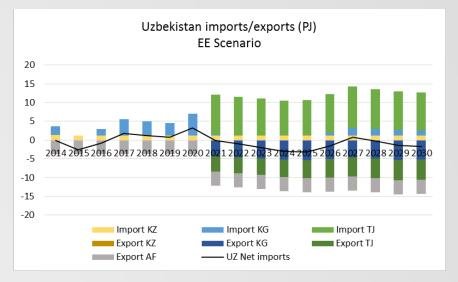


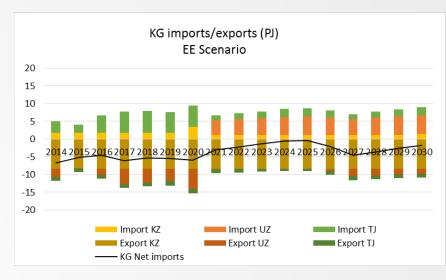


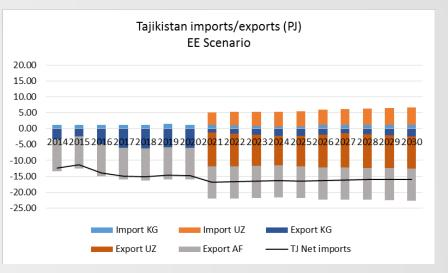


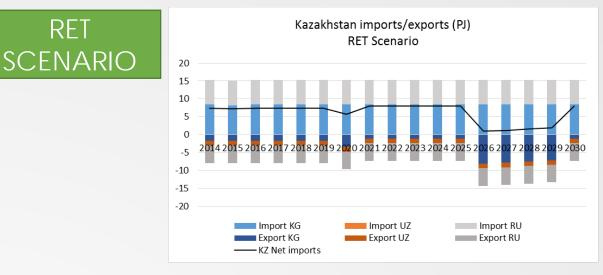


EE

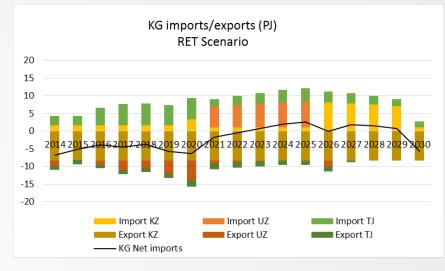


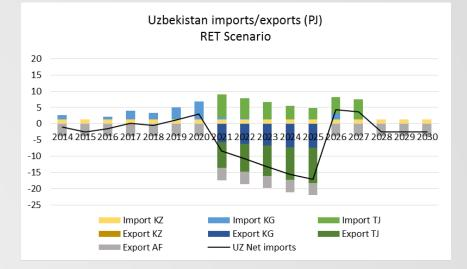


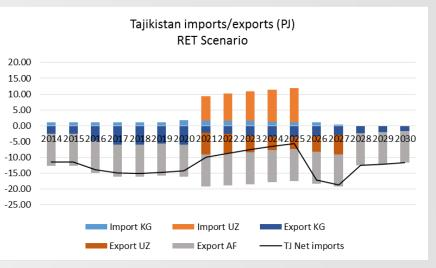


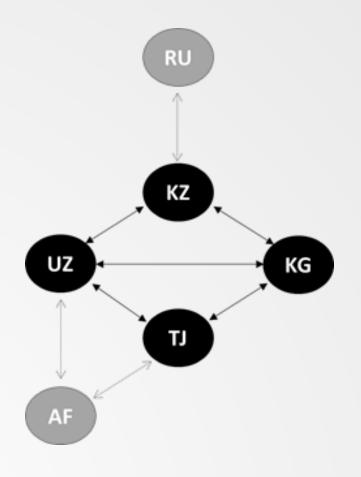


RET









- Electricity trade between countries allows for the seasonal balancing of electricity demand;
- Electricity generation in Uzbekistan and Kazakhstan, is mostly exported to Takijistan and Kyrgyzstan in winter months;
- Electricity exports from Tajikistan and Kyrgyzstan to other nations is higher during summer;
- Lower fuel prices in downstream nations allow for winter exports to upstream nations. Complementary, these imports are mostly compensated as exports to downstream countries in summer.



SELECTED TECHNICAL FINDINGS

- Hydropower expansion in the Syr Darya basin will be required under a BAU scenario, representing over 40% of the hydropower production in the region, (32% in Kyrgyzstan). If EE measures are implemented the dependency from water resources for electricity generation can decrease to 38%; while the diversification of the generation mix in the region, through integration of RET (windpower and PV) can lower the contribution to 37% of hydropower generation.
- Reestablishment of interregional electricity trade can reduce investments in expansion of hydropower generation in the Syr Darya basin.
- Low fuels prices for electricity generation in the downstream nations can compensate for deficits in seasonal electricity demands in upstream nations, via electricity trade.
- The implementation of EE measures in a concerted manner in the region would decrease the electricity import requirements from upstream nations. Further efforts would likely increase the capacity for exports.



DATA GAPS

- Time slices and load profile (yearly and daily);
- Validation of generation technologies list (operating and planned infrastructure, investment costs, variable & fixed costs, efficiency of power plants);
- Cross-border transfer capacities (including trade agreements, operating and planned infrastructure);
- Continuous historical records of electricity trade;
- Fuel prices for electricity generation;
- Transmission and distribution losses and updated/validation of targets;



MODEL LIMITATIONS

- Electricity trade was limited to the inventory of interconnectors in the region. Uncertainty exits in regard to the cross-border capacities in practice and planned interconnectors. Information on trade agreements.
- Temporal resolution in the model is currently limited to two seasons, winter and summer. More disaggregated representation would allow for the refinement of conclusions.
- The variability of hydrological conditions is yet to be included in the modelling framework - capacity factors for existing hydropower plants have been kept constant throughout the modelling period, while generic capacity factors were considered for new projects.
- Electricity demands require validation or update, so to be aligned with national projections.
- Power generation technologies were grouped per fuel and location in respect to the Syr darya basin. Montlhy generation of power plants would allow for a reduction in uncertainty in power plants outputs.



Thank you



www.desa.kth.se

SUSTAINABLE ENERGY FORUM, BAKU - 2016

11/10/2016