

Union Internationale des Sociétés de Transport Combiné Rail-Route

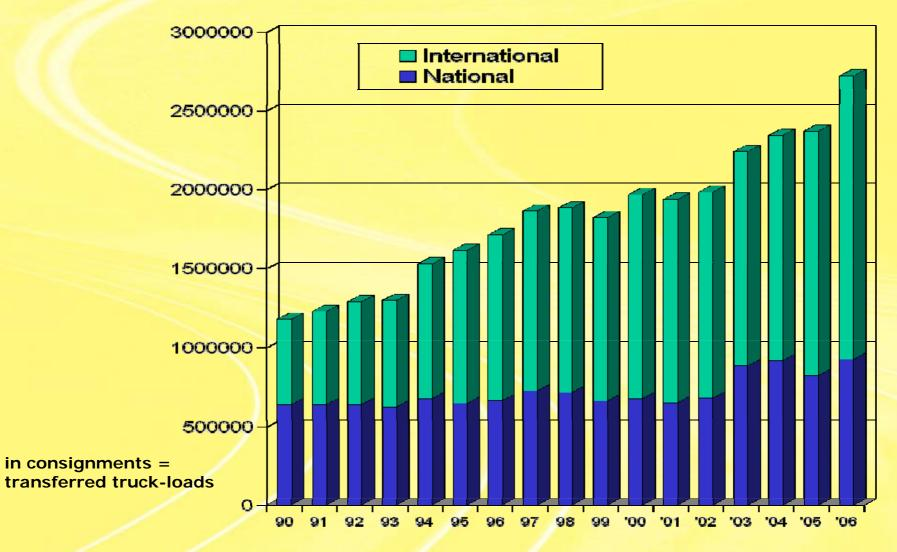
Combined Transport: figures and trends

WP. 24 Geneva – 01.10.2007

Contribution of UIRR scrl Rudy COLLE – Dir. Gen.



Evolution of UIRR Combined Traffic (1990-2006)



1



Total traffic evolution UIRR

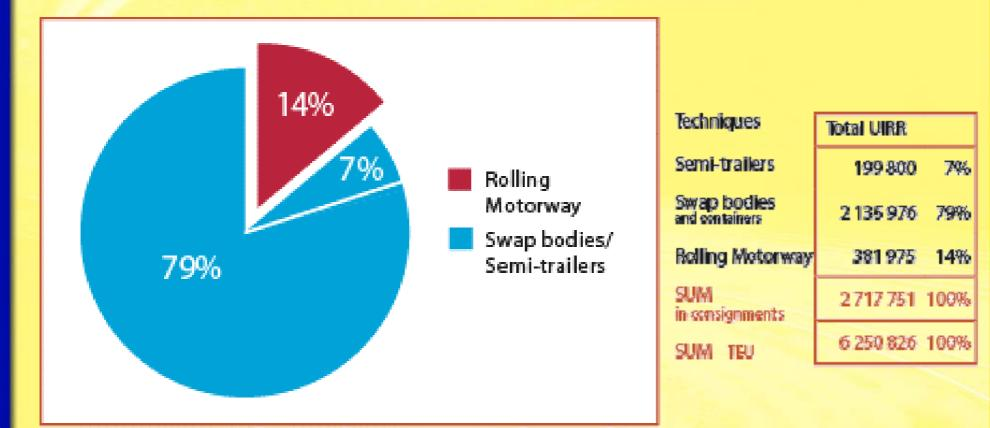
2005/2006 (UIRR consignment equivalent to 2,0 TEU)

	International		National			Total			
	2005	2006	% 06-05	2005	2006	% 06-05	2005	2006	%06-05
Unaccompanied	1 275 927	1 512 370	19%	776 318	823 406	6%	2 0 5 2 2 4 5	2 335 776	14%
Accompanied	271 311	282 064	4%	44 369	99 911	125%	315 680	381 975	21%
Total CONSIGNMENTS	1 547 238	1 794 434	16%	820687	923 317	13%	2 367 925	2 717 751	15%
Total TEU 2	3 094 476	3 588 868	16%	1 641 373	1 846 633	13%	4 735 849	5 435 501	15%





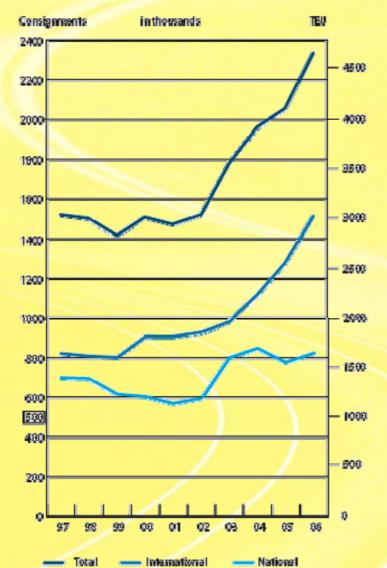
Techniques (2006)



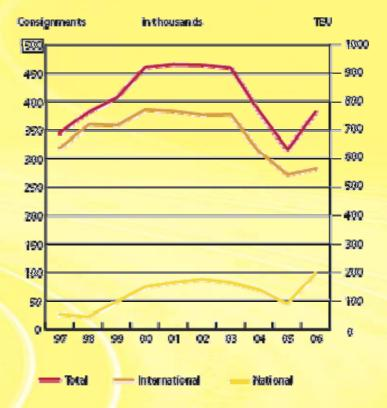




Unaccompanied Transport 1997-2006 (Swap bodies, Containers, Semi-trailers)



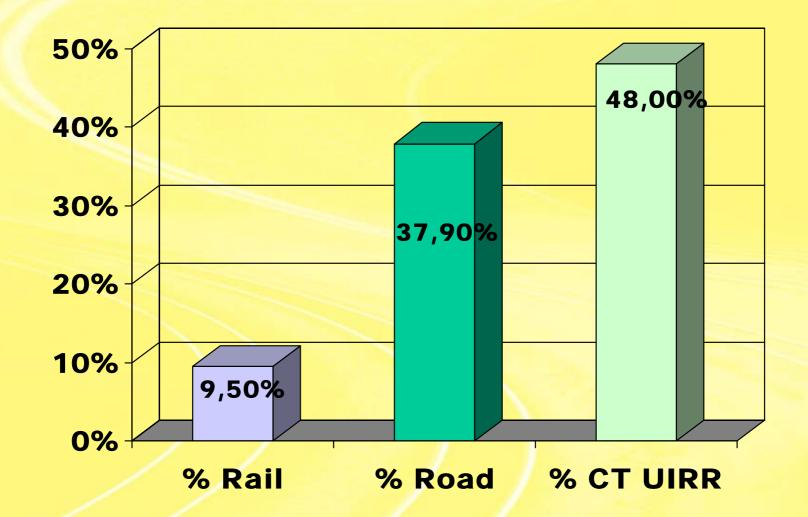
Accompanied Transport 1997-2006 (Rolling Motorway)



WP. 24 – Geneva – 01.10.2007

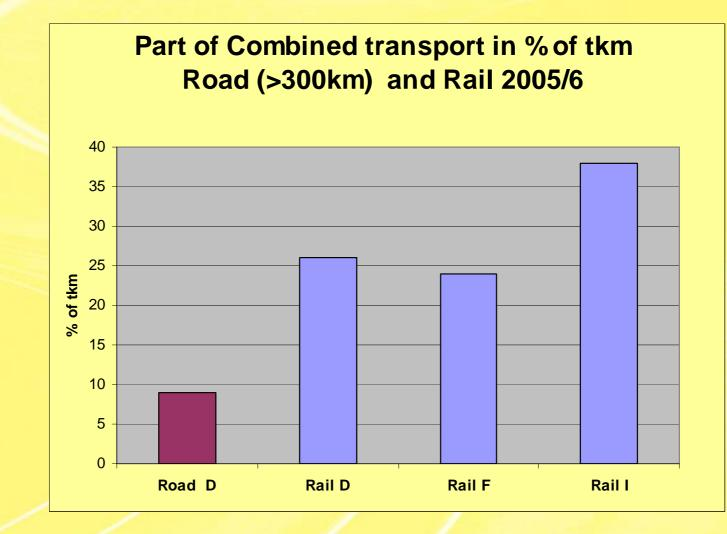


Evolution of rail, road and Combined Transport 1995-2005



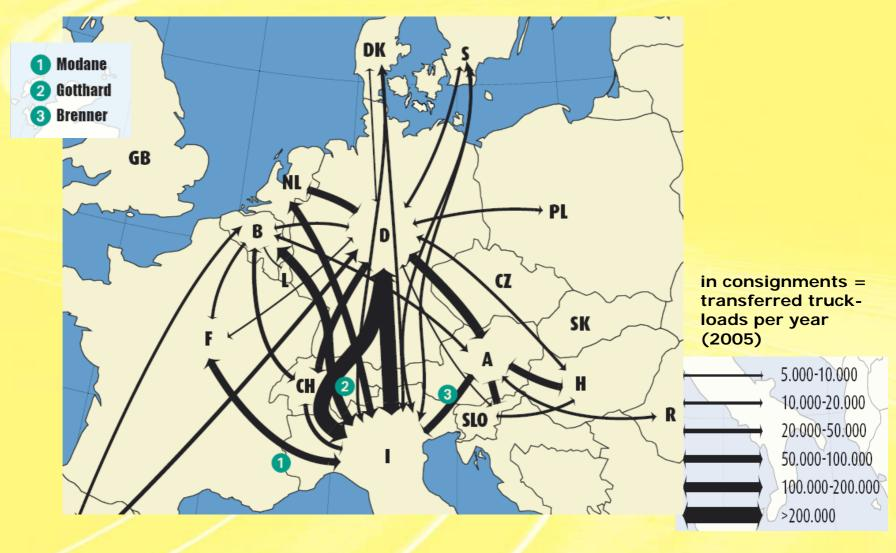


Importance of Combined Transport today





UIRR International Combined Transport Flows





Trends 2007: positive growth

- In total: +10 to 15%
- International growth higher than national traffic
- Unaccompanied transport faster than accompanied transport
- Consolidation of the transalpine traffic
- More and more traffic to new EU Member States
- CT extension to Eastern market (especially Turkey)





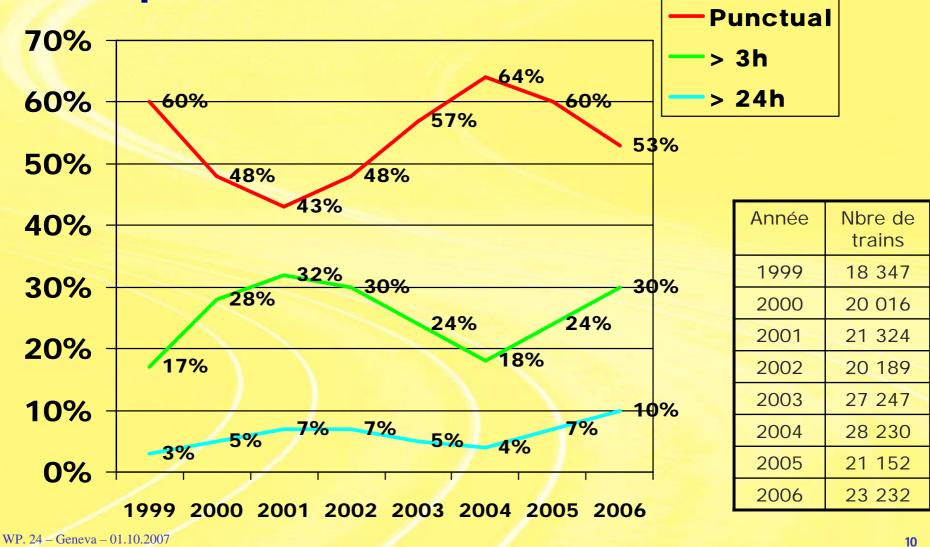
Punctuality 2006 Monitored corridors

Corridors	Number of trains	%
Belgium – Italy	4 987	21%
Germany – Italy (Gothard)	4 848	21%
Germany – Spain	4 750	20%
France - Italy	3 001	13%
Netherlands – Italy	2 512	11%
Belgique – Spain (Irun - Port Bou)	1 600	7%
Belgique – Switzerland	858	4%
Germany – Eastern countries (H– PL)	676	3%
TOTAL	23 232	100%





Punctuality Comparison 1999-2006





Trends 2007

	2004	2005	2006	2007 (3 months)				
Number of trains	28.230	21.152	23.232	6.277				
On time	64%	60%	53%	55%				
Delayed	36%	40%	47%	43%				
> 3 hours	18%	24%	30%	29%				
> 24 hours	4%	7%	10%	8%				





Thank you for your attention. For more information see new website

www.uirr.com

WP. 24 – Geneva – 01.10.2007