Warehousing



Picture 1: 2-layer FBC pile. 2



Picture 2 : 2-layer FBC pile. 3.



Picture 3: 3-layer FBC pile.





Picture 5 : FBC piling in one layer



Picture 6: FBC piling in one layer

Structure



Picture 7: FBC for multimodal transportation (in a railway car)





Picture 9: FBC for multimodal transportation (in a vessel hold)



Picture 10 : FBC in a special (elongated) railway car.



Picture 11: FBC placement in a railway car



Picture 12: FBC with dangerous goods UN3077 in a railway car



Picture 13: Tied up FBC loading arms

Testing




Picture 14: Determination of the critical angle of FBC filled with highly fluid alum earth



Picture 15 : FBC body waterproofness test. 1



Picture 16 : FBC body waterproofness test. 2



Picture 17: FBC body waterproofness test. 3

Transport



Picture 18: Secured FBC transportation in a car body and in a trailer1



Picture 19: Secured FBC transportation in a car body and in a trailer2



Picture 20 : Secured FBC transportation in a long car body. 3



Picture 21: Unsecured FBC transportation at an automobile platform4



Picture 22: Unsecured FBC transportation by a truck for weighing3



Picture 23: Unsecured FBC transportation in a long car body1




Picture 24: Unsecured FBC transportation in a long car body2



Picture 25: Unsecured FBC in a marine vessel hold1



Picture 26: Unsecured FBC in a marine vessel hold2






Picture 28: Unsecured FBC in a specialized open-top railway car3



Picture 29: Unsecured FBC in a standard open-top railway car 1



Picture 30 : Unsecured FBC in a standard open-top railway car 2



Unloading



Picture 32: Empty FBC at 4-sling crane load carrier after unloading



Picture 33: Empty FBC at 8-hook crane spreader after unloading



Picture 34: FBC lifting with 4-sling crane load carrier. 2



Picture 35 : FBC unloading from the zero elevation into a batcher with no dust generation



Picture 36: FBC unloading from the zero elevation into a vessel hold without dust generation



Picture 37 : FBC unloading into a cement truck hatch. 2



Picture 38: FBC unloading into a cement truck hatch. 3.





Picture 40 : FBC unloading into a hopper car hatch. 1



Picture 41 : FBC unloading into a hopper car hatch. 2



Picture 42 : FBC unloading into a hopper car hatch. 5



Picture 43 : FBC unloading into vessel cargo holds hatches



Picture 44: KCL unloading from FBC from the zero elevation into a vessel hold



Picture 45: KCL unloading from FBC into a vessel hold



Picture 46: Sulphur unloading from FBC into a vessel hold 1