

# IRU New Land Transport Initiative (IRU NELTI)

Peter Krausz Head Goods Transport and Facilitation IRU

> UNECE EATL Geneva, 7 September 2009

Source: NEA transport research

#### **NELTI Objectives**

Instigate regular freight shipments by road between Europe and China

Assist in improving the road transport transit potential of nations along the Silk Road

#### **NELTI Description**

Official start: Tashkent (UZB), 16 September 2008

- All shipments carried out under TIR
- 12 road haulage companies from 8 different countries
- Monitoring: logbooks

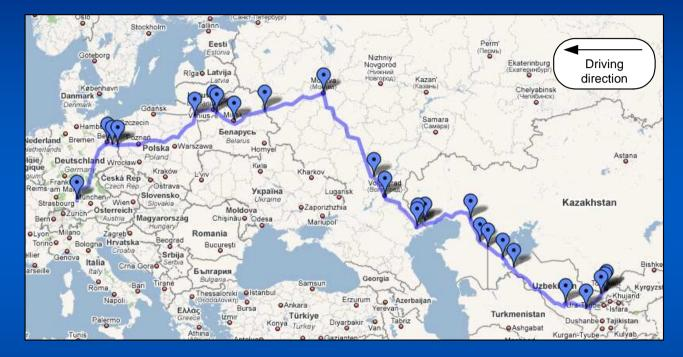


#### **Method of Analysis**

37 logbooks processed 19 N route 6 Central Route 12 S route Cost/time-distance methodology used to interpret Monetary costs Time spent Distance covered



#### Main results: Northern Route



Tashkent (Uzbekistan) to Ulm (Germany); Operator: Atrim; 19/10/2008 – 30/10/2008

- •10 18 days;
- Long waiting times on borders and bad road sections;

Average speed 490 km/day

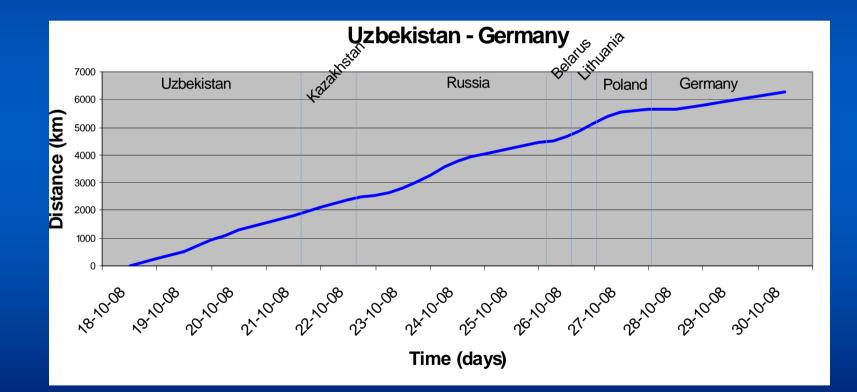
•Total expenditures: average 2000 USD per trip

Source: NEA transport research



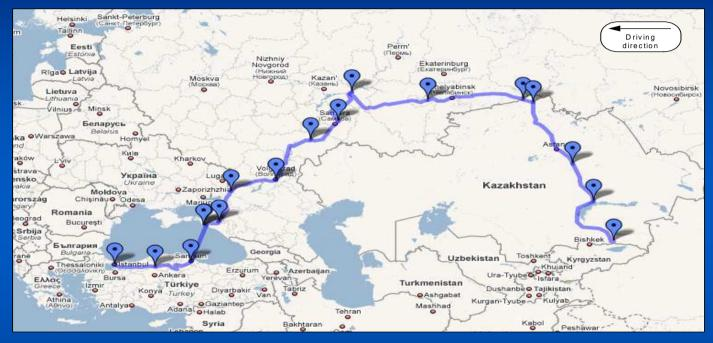
#### Main results: Northern Route

Cost/time-distance methodology:





#### Main results: Central Route



Almaty (Kazakhstan) to Istanbul (Turkey); Operator: Karadeniz, 12/12/2008 – 29/12/2008

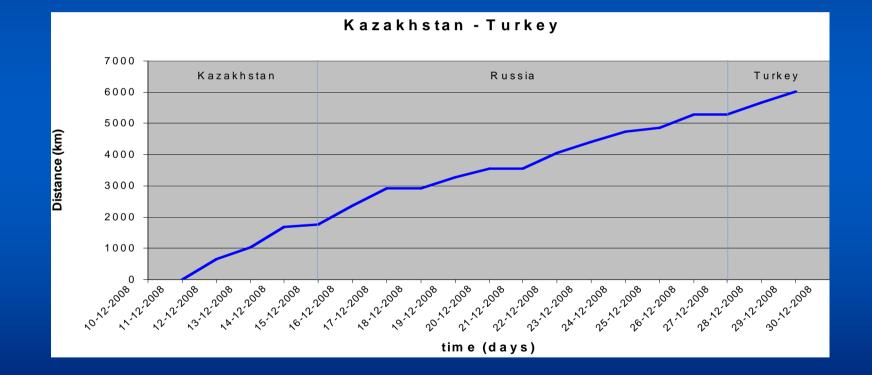
- 13 27 days;
- Black Sea and Caspian Sea crossing; waiting time on borders; regular interruptions by road police
- Average speed 366 km/day
- Total expenditures: 2600 USD in average

Source: NEA transport research



#### Main results: Central Route

**Cost/time-distance methodology:** 



Source: NEA transport research



#### Main results: Southern Route



Osh (Kyrgyzstan) to Istanbul (Turkey); operator: Oshmeztrans; 27/10/2008 – 13/11/2008

- 12 17 days;
- Long waiting times on borders and driving restrictions
- Average speed 360 km/day
- •Total expenditures: average 3000 USD



#### **Main results: Southern Route**

Cost/time-distance methodology:



#### **Comparison of NELTI routes**

Summary of monitoring results on operational issues in NELTI routes	Northern	Central	Southern
Travelling days (days)	10-18	13-27	12-17
Average speed (km/day)	489	366	360
Total costs (USD)	2000	2600	3000
Border crossing costs (USD)	520	37	2000

### **Principal Types of Problems**

- Restrictive bilateral transport quotas
- Non-harmonised customs regulations
- No monitoring of delays at border crossings
- Lack of synchronised transport checks and safety measures
- Lack of ancillary road infrastructure
- Difficulties of intermodal transport
- Burden of visa formalities
- Extortion and other illegal practices by officials



#### **Border waiting times**

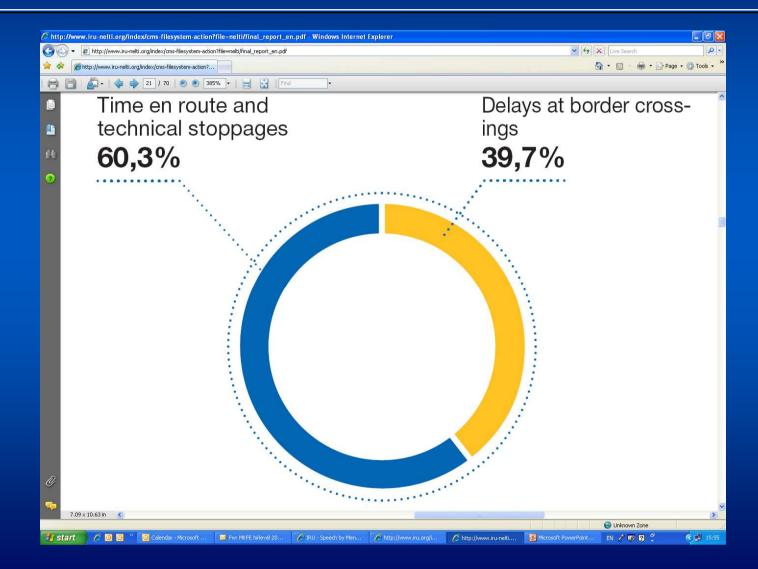


Summary of monitoring results on border waiting times

Source: NEA transport research



#### **Delays at Borders: 40%**



Source: NEA transport research



#### If you want to know more:

#### Please contact:

 Igor ROUNOV, IRU General Delegate, CIS Region

igor.rounov@iru.org



### Working togetber for a better future

