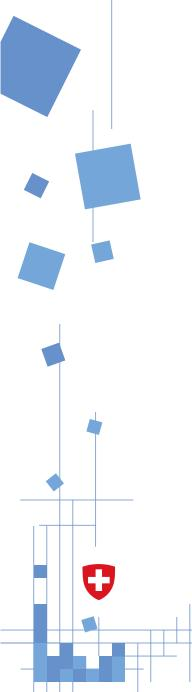


Florence Bartosik & Johanna Probst, Demography and Migration Section, Swiss Federal Statistical Office

Group of Experts on Migration Statistics, 07-08.05.2024



Plan

- Introduction
- Methods
- Results
 - Migration plans: cross-sectional survey
 - Length of stay
 - Destination country of next emigration
 - Migration trajectories: longitudinal population statistics
 - Re-emigration
 - Return migration
- Conclusion

Introduction

- Migration plans
 - Length of stay
 - Destination country of next emigration
- Migration trajectories
 - Re-emigration
 - Return migration



Migration module

- Included in the Swiss Labour Force Survey (SLFS) every 3-4 years
- History and situations of populations with a migration background
- Last data collections: 2014, 2017, 2021
- Permanent resident population aged 15-74
- Asylum seekers and provisionally admitted foreigners excluded
- Transnationalism, naturalisation, conditions upon arrival, reasons for immigration, migration plans
- Subsample of 18,630 people

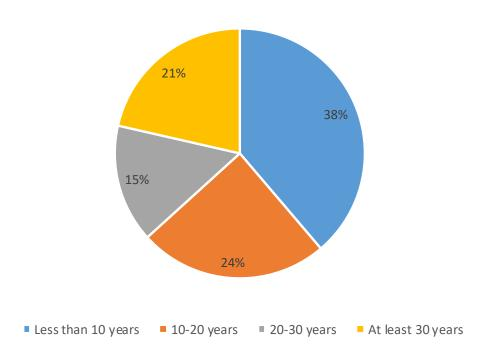


Longitudinal Demographic Statistics (DVS)

- Based on the population data from the Population and Household Statistics (STATPOP)
- Started on 31.12.2010
- Permanent and non-permanent resident population
- Births, deaths, immigration, emigration, residence permits, naturalisation and marital status events
- 11 million entries of people up to 2022

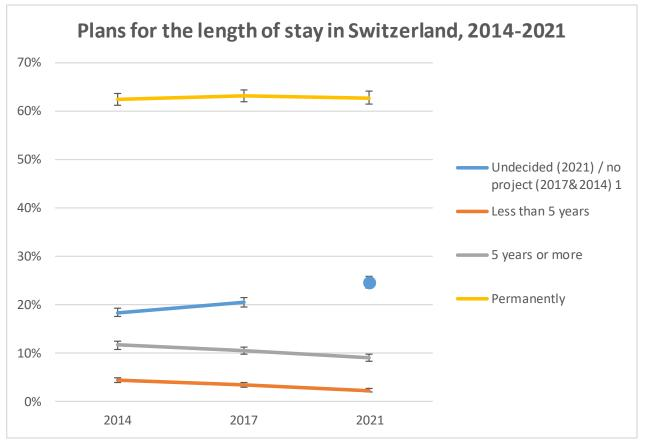
Results Migration plans

Length of stay in Switzerland for the foreign-born permanent resident population, 2022



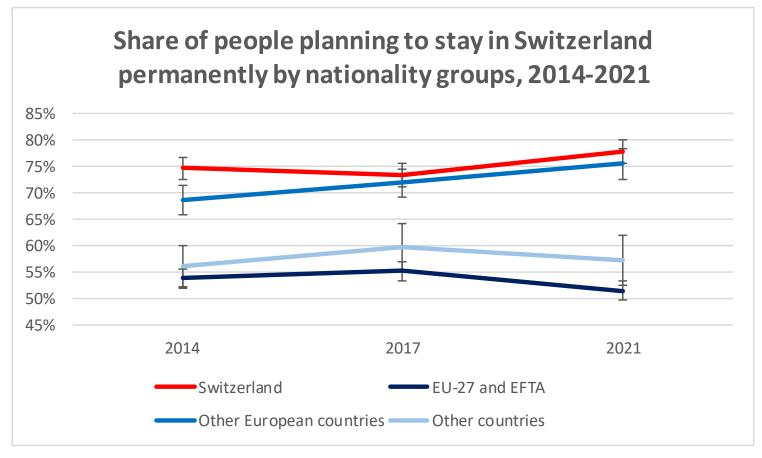
Source: FSO - Population and Household Statistics (STATPOP)

Length of stay in Switzerland

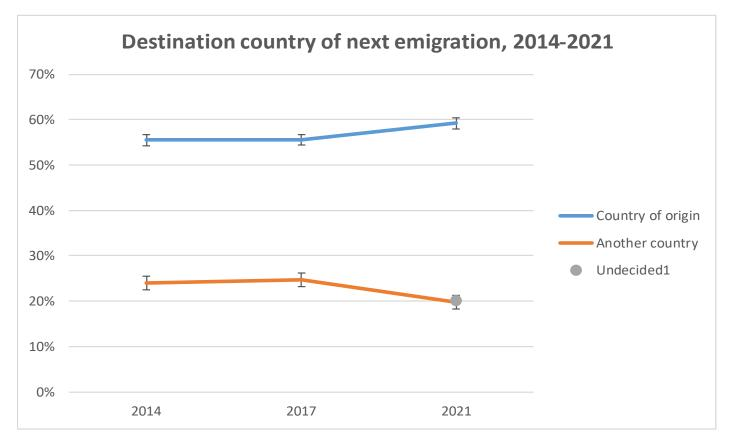


¹ Break in series between 2017 and 2021 for methodological reasons

Length of stay in Switzerland

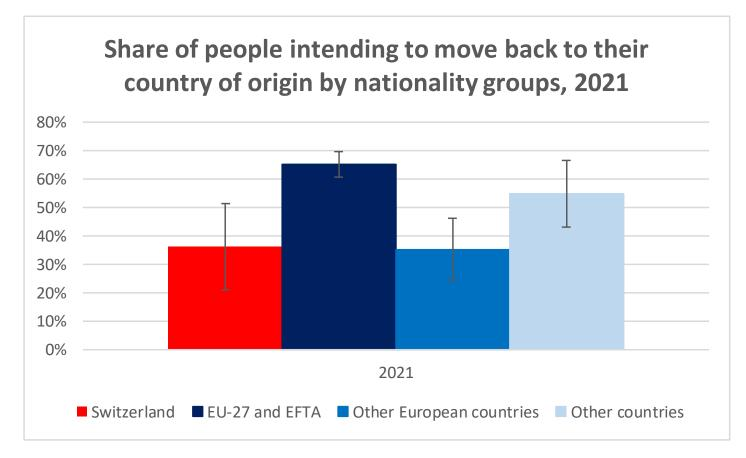


Destination country of next emigration



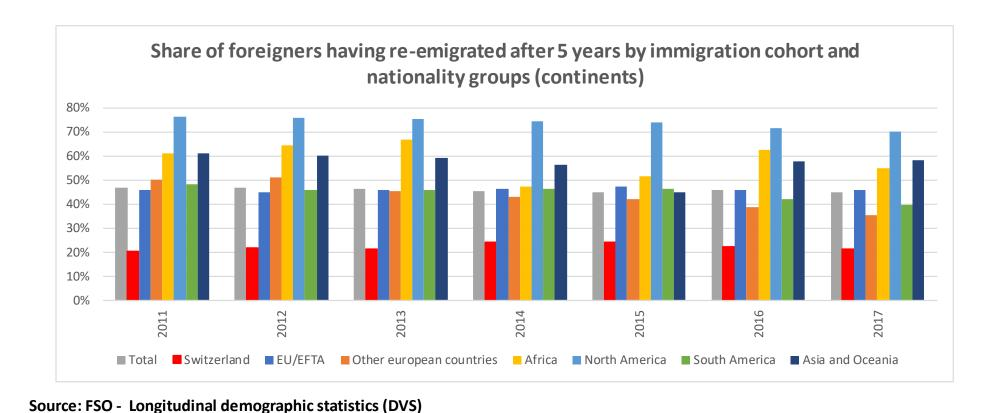
¹From 2021

Destination country of next emigration

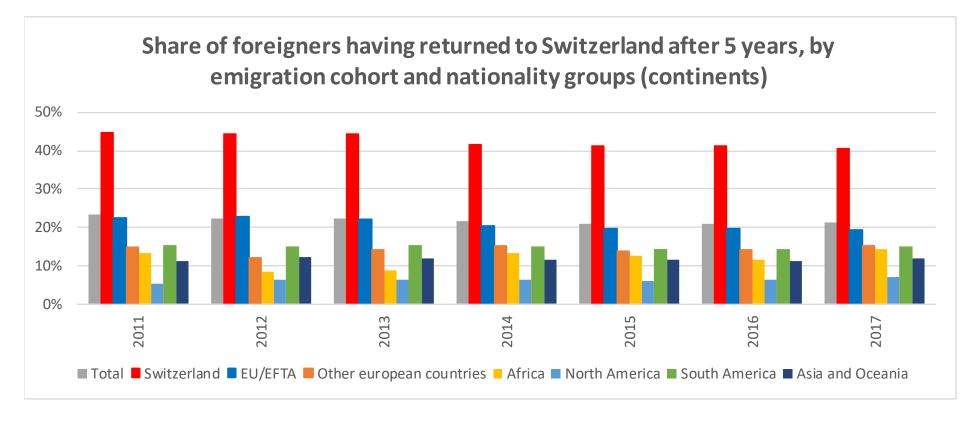


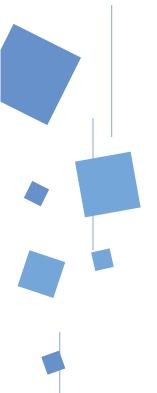
Results Migration trajectories

Re-emigration



Return migration





Conclusion

- Immigration to Switzerland is most often seen as something permanent
- Citizens of the EU or EFTA countries plan less often to stay indefinitely
- 50% of people who immigrated to Switzerland have already left the country after 5 years
- North Americans and Africans have the highest re-emigration rates after 5 years
- Around 25% of people who left Switzerland are back in the country after 5 years
- North Americans show the lowest re-entry rates after 5 years