

Providing Insight on Applicants of International Protection Using Administrative Data

Cathal Doherty, Life Events and Demography, Central Statistics Office, Ireland

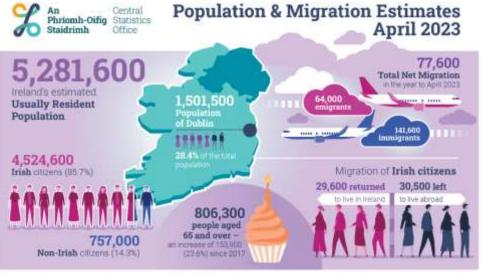
UNECE Workshop on the International Recommendations on Statistics on Refugees, Internally Displaced Persons, and Statelessness

06/05/2024

Cathal Doherty, Statistician Life Events and Demography

Two main responsibilities

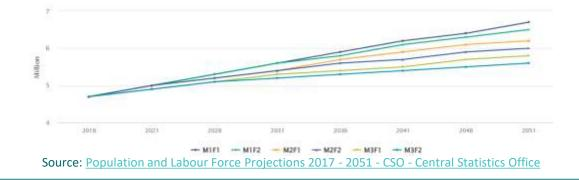
Population Estimates



Source: Population and Migration Estimates, April 2023 - CSO - Central Statistics Office

Population Projections

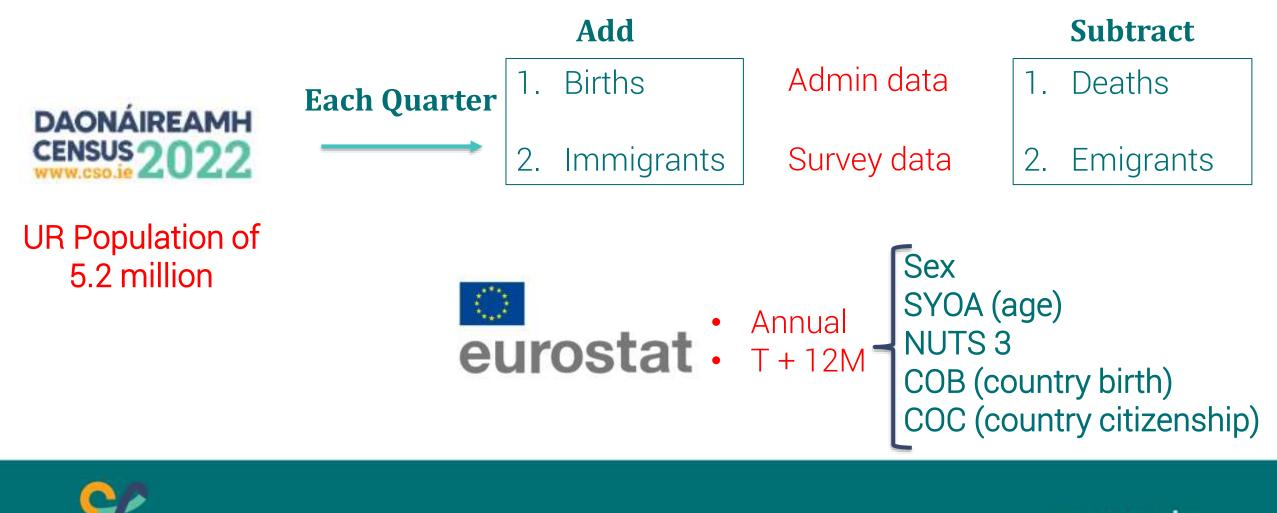
Figure 2.1 Population projections by selected assumptions, 2016 - 2051







How is the population estimated?



Our journey with administrative data

Experimental Population Estimates

Irish Population Estimates from Administrative Data Sources, 2021

CSO Frontier Series Research Paper

CSO research publication, 11 July 2023, 11am

Frontier Series Output

CSO Frontier Series outputs may use new methods which are under development and/or data sources which may be incomplete, for example new administrative data sources. Particular care must be taken when interpreting the statistics in this release. Learn more about CSO Frontier Series outputs.

Source: Irish Population Estimates from Administrative Data Sources, 2021 - Central Statistics Office

Signs-of-life for Beneficiaries of Temporary Protection

- Signs of life approach being implemented using social welfare and tax datasets.
- Very useful introduction to the methodology.



Our journey with administrative data

Incoming European regulatory demands mean that the CSO will need to use administrative data as a primary source for population estimates and migration flows

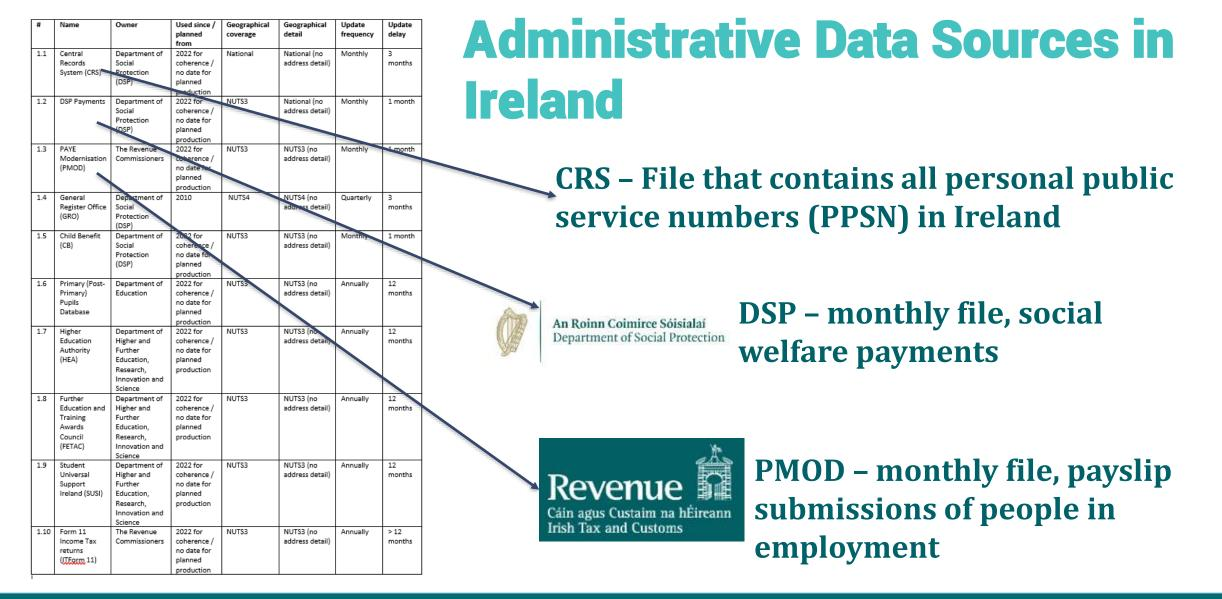
Advantages

- The PPSN → Personal Public Service Number is the Irish social security number and is used across all public services.
- 2. Access to public administrative data for statistical purposes under to the <u>Statistics</u> <u>Act, 1993</u>.
- 3. Excellent co-operation between ministries and NSI. CSO in a unique position to provide data and insight for all.

Disadvantages

- 1. No administrative population registers of people or households.
- 2. No centralised register on migration or widely used flags on existing systems.
- 3. As with all countries, lack of important attribute data on administrative systems.
- 4. Timeliness!

%





International Protection in Ireland



An Oifig um Chosaint Idirnáisiúnta International Protection Office

International Protection Office (IPO) manage IP applications

Those who successfully apply are entitled to state provided accommodation



An Roinn Leanaí, Comhionannais, Míchumais, Lánpháirtíochta agus Óige Department of Children, Equality, Disability, Integration and Youth

Accommodation is managed by the International Protection Accommodation Service (IPAS)

Existing statistics

- 1. IPAS publish weekly accommodation statistics
- 2. IPO publish monthly application statistics

New statistics

CSO has created a novel methodology that can assess the labour market activity of IP applicants



Daily Expense Allowance

Application form for Daily Expenses Allowance



What is Daily Expenses Allowance (DEA)?

If you have applied for International Protection, live in or are on a waiting list to move into accommodation provided by the International Protection Accommodation Services (IPAS) of the Department of Children, Equality, Disability, Integration and Youth while awaiting the decision on your application, you are entitled to receive the Daily Expenses Allowance.

Source: https://www.gov.ie/en/service/ba5ad9-daily-expenses-allowance/

	2016 - 2017	2018	2019 onwards
Per Adult	€19.10	€21.60	€38.80
Per Child	€15.60	€21.60	€29.80

- Social welfare benefit in Ireland that only those who apply to stay in IPAS accommodation can receive.
- The CSOs Administrative Data Centre replaces the PPSN with a pseudonymised PIK across all datasets.
- Lawful processing of administrative data for statistical purposes is prioritised.
- Starting point for the methodology presented here is the DEA – PIKs for the beneficiaries can be isolated and assessed over time.



Description of the methodology

Using 2016	as an exampl	e
-------------------	--------------	---

			PMOD Year_to_Date					
2016	Filter		2019	2020	2021	2022	2023	
DSP_Month1	▼ "DEA"							
DSP_Month2	▼ "DEA"							
DSP_Month3	▼ "DEA"							
DSP_Month4	▼ "DEA"		VAL	V/NI	V/N	VAL	V/NI	
:		CSOPPSN	Y/N	Y/N	Y/N	Y/N	Y/N	
:								
:								
DSP_Month12	▼ "DEA")						

- Monthly DSP datasets are filtered for DEA activity.
 - PIKs (CSOPPSN) are stored and linked across other administrative data sources.
- PMOD is a monthly revenue administrative source for employment.
- Labour market activity (e.g. PMOD activity) each year can be flagged.



Description of the methodology

CSOPPSN	IP_Start_YR	SEX	AGE	NCODE	PMOD16	NACE16	PAY16	 PMOD23	NACE23	PAY23
ID1	2016	1	23	NAT_1	Ν	-	-	 Y	F	22,000
ID2	2016	1	24	NAT_2	-	-	-	 Ν	-	
ID3	2017	2	43	NAT_3	-	-	-	 Y	J	36,000
ID4	2018	2	34	NAT_3	-	-	-	 Y	Q	16,000
:	:	:	:	:	:	:	:	 :	:	:
:	:	:	:	:	:	:	:	 :	:	:
:	:	:	:	:	:	:	:	 :	:	:
IdXXXXX	2020	1	47	NAT_23	-	-	-	 Y	Q	5,000

- Method expanded up to 2023 96 datasets in total.
- PIKs (CSOPPSN) are also matched to a "relationships" dataset to obtain PIKs for all beneficiaries of the DEA (including dependent children and partners).
- Dataset of those who apply for International Protection and avail of state accommodation has been created.

- 1. One row per unique PIK
- 2. Year IP administrative activity started
- 3. Sex, age and nationality collected
- 4. Employment activity is determined (PMOD16, PMOD17....PMOD23)
- 5. Associated employment activity variables are collected (NACE breakdown, Gross pay).



Results – Expected and Future

Publication Plan

- The CSO plan to publish initial results in the Summer of 2024.
- Results based on IP applicants from 2016 to 2023 and their employment activity from 2019 to 2023.

Future Results – Annual series

Results are ready

- 1. Age, sex and nationality over time.
- 2. Employment activity from 2019 to 2023 for IP applicants from 2016 to 2023.
- 3. Employment activity for men and women.
- 4. Employment activity across age.
- 1. Analysis of other social welfare benefits, also using both social welfare / employment activity to determine signs of administrative activity.
- 2. Assess the level of employment activity, e.g. mean/median gross play, sector of employment
- 3. Link to the 2022 Census of Population file for cross-sectional point in time information.
- 4. Analysis of existing and future relations.



Expect Results in the Summer!

Contact Details: cathal.doherty@cso.ie

