

Joint Session of the ECE Timber Committee and the FAO European Forestry Commission

Antalya, Turkey – 10-14 October 2011



UNECE Countries in a Green Economy

update on the State of Europe's Forest 2011

Roman Michalak







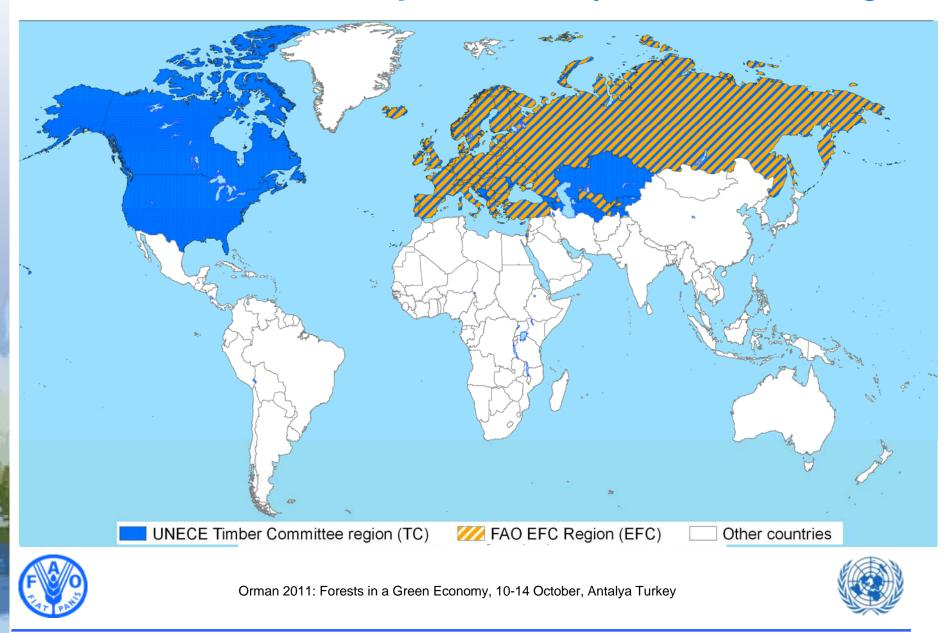
Contents

- Timber Committee/European Forestry
 Commission region
- Basic facts about UNECE region and forests and forestry
- UNECE forests in the Green Economy
- Update on pan-European reporting –
 SoEF2011

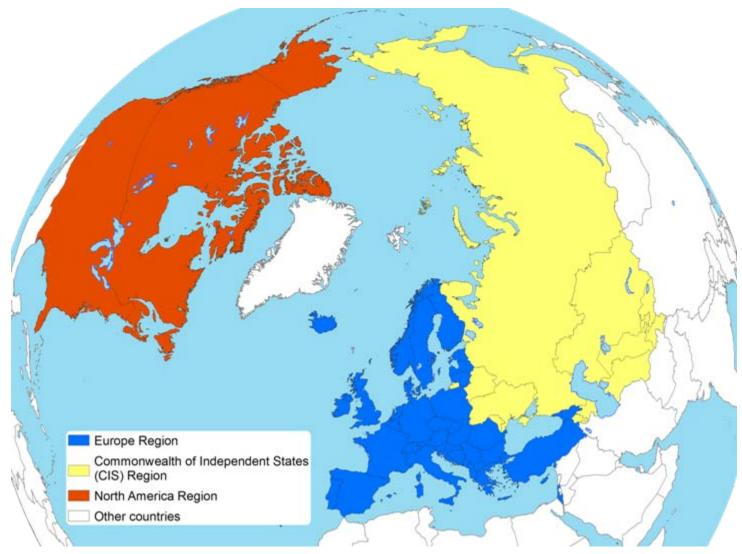




Timber Committee/European Forestry Commission Region



Subregions





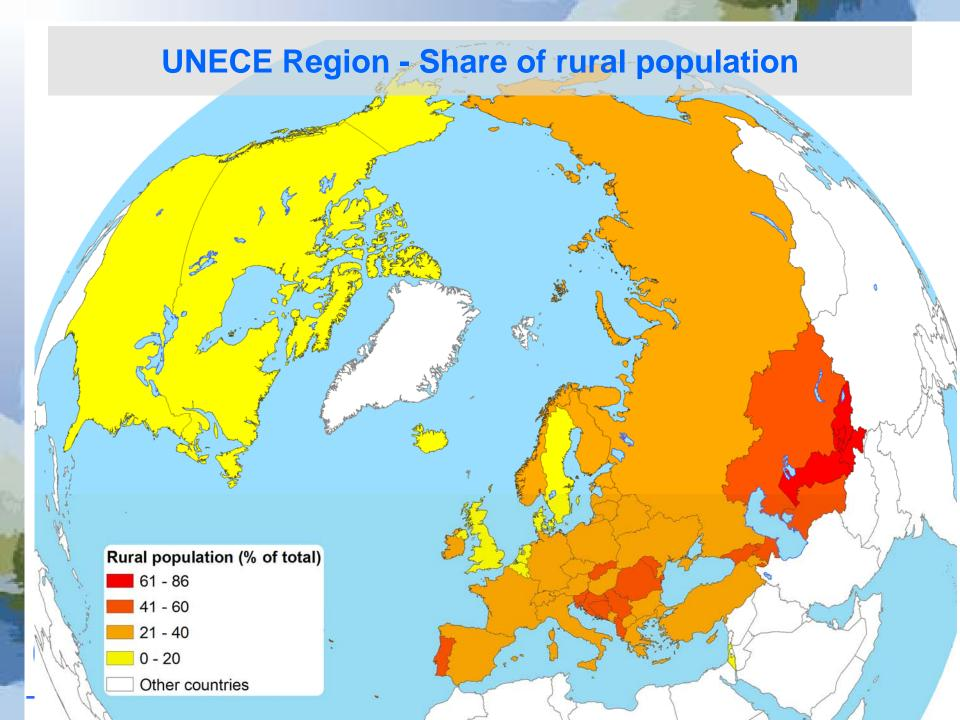


UNECE Region - GDP per capita

GDP (PPP) per capita (thousand US\$)

- > 40
- 31 40
- 21 30
- 11 20
- 0 10

Other countries



The world's forests

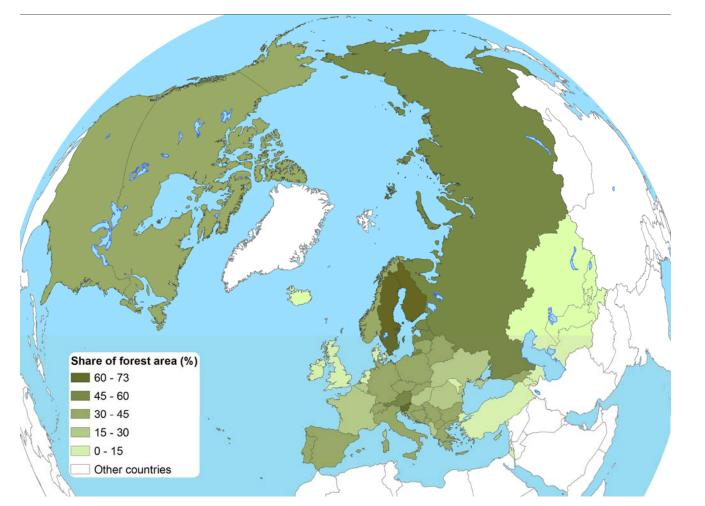
4 billion ha







The region's forests



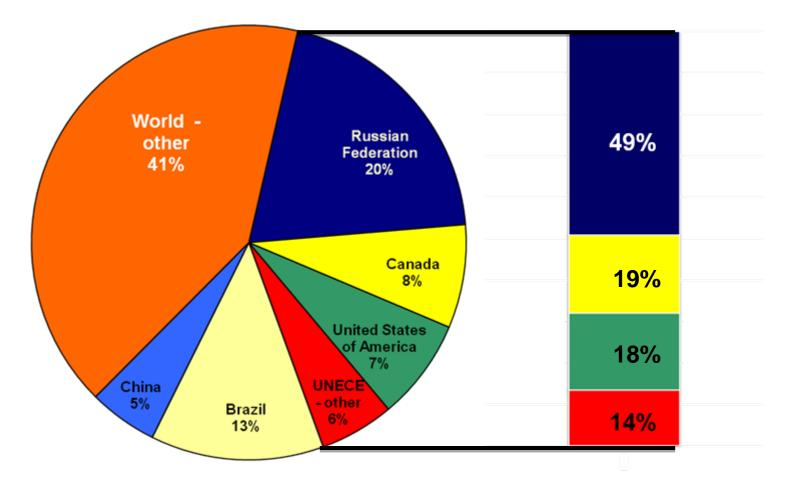
1.6 billion ha

36 % OF TOTAL LAND AREA





The region's forests

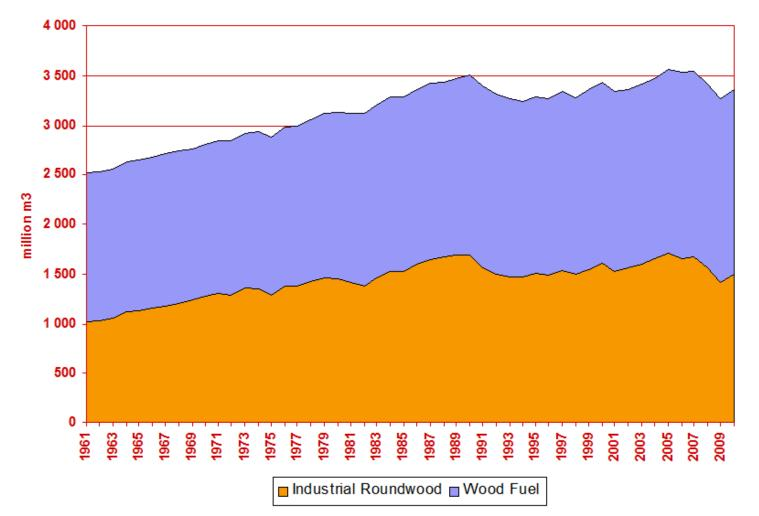


40 % of the world's total





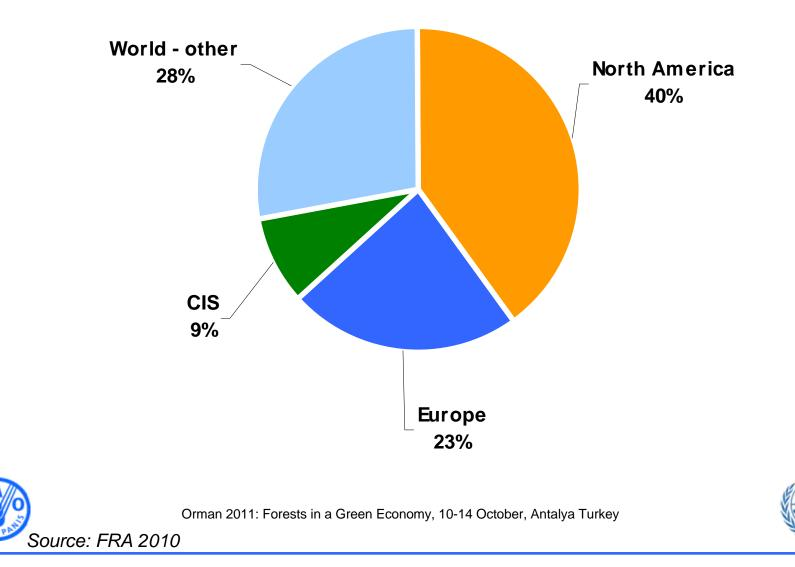
Global roundwood removals



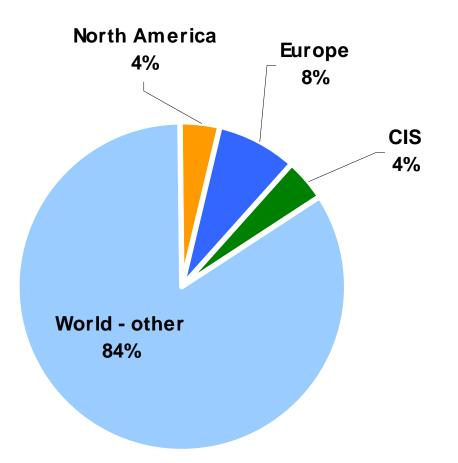




Removals – Industrial Wood



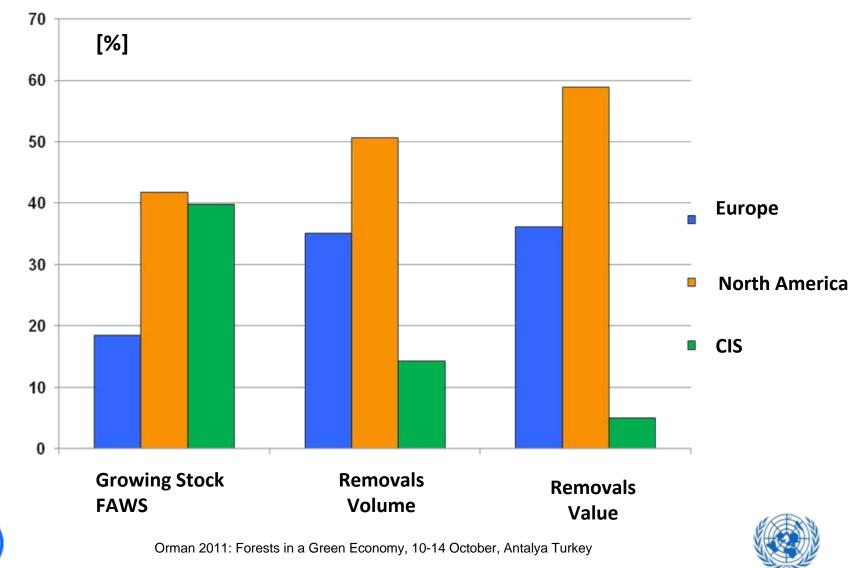
Removals – Fuel Wood







Distribution of Growing Stock, Value and Volume of Removals in the UNECE subregions



Sources: TBFRA 2000, SoEF 2011, FRA 2010

UNECE forests in the Green Economy

5 pillars:

- Sustainable wood consumption and production
- The low-carbon forest sector
- Decent green jobs in the forest sector
- Valuation of and payment for forest ecosystem services
- Monitoring and governance of the forest sector



http://www.unep.org/greeneconomy/





Sustainable wood consumption and production (I)



- 2000 3000 1500 - 2000 1000 - 1500 500 - 1000
- 0 500
- nd
 - Other countries

Sustainable wood consumption and production (II)

Certified Forests (% of total forest area)

- > 80
- 61 80
- 41 60
- 21 40
- 0 20
- nd
 - Other countries

The low-carbon forest sector

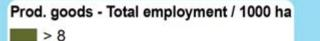
Carbon in above ground biomass (tonnes/ha)

- 81 144
- 61 80
- 41 60
- 21 40
- 0 20
- nd

Other countries

368

Decent Green Jobs in the forest sector



- 7 8 5 - 6 3 - 4
- 0 2
- nd

Other countries

TET

Valuation of, and payment for, forest ecosystem services



- 0 10
 - Other countries

- CST

Monitoring and governance of the forest sector Criteria and Indicators Processes - UNECE Region

Process

- Forest Europe
- Near East Process
- Montreal Process
- Forest Europe & Near East Process
- Forest Europe & Montreal Process
 - No process
 - Other countries

State of Europe's Forests 2011



- Jointly prepared by Forest Europe Liaison Unit Oslo, UNECE and FAO and was presented to the Forest Europe Ministerial Conference on the Protection of Forests in Europe, held on 14-16 June 2011 in Oslo, Norway.
- Based on input from 400 correspondents and experts, 60 authors and 27 national and international organizations all over Europe
- Paper quotes the Summary for Policy Makers of the report on State of Europe's Forest 2011 – Status & Trends in Sustainable Forest Management in Europe.







Scope of the Report

- Quantitative information
- Information on policies, institutions and financing
- Assessment of the sustainability
- Pilot application of European Forest Types





I. Quantitative information

- 35 quantitative indicators covering the whole scope of SFM
- 40 thousand of pieces of information received directly from countries
- 10 indicators in close cooperation with leading organizations
- Close collaboration with FAO Rome and harmonization with FRA reporting





II. Information on policies, institutions and financing

- 5 general and 12 thematic indicators
- Information about changes since the previous Ministerial Conference – Warsaw 2007
- Provided by Forest Europe correspondents
- Crucial involvement of the European Forest Institute EFO Nancy





III. Assessment of Sustainability of European Forests

	C1	C2	С3	C4	C5	C6	Part A	Part B
	Forest resources and global carbon stock	Health and vitality	Productive functions	Biodiversity	Protective functions	Socio- economic functions	Overall policies, institutions and instruments for sustainable forest management	Policies, institutions and instrument s by policy area
Russian Federation	***	***	***	**	****	** *	**	** *
North Europe	**	***	**	**	***	***	**	** *
Central-West Europe	***	***	** *	**		***	***	** *
Central-East Europe	** *	***	***	**	***	+ +	**	**
South-West Europe	** *	***	***	**	***	***	***	++
South-East Europe	***	*+	**	**	***	**	**	**





Pilot application of European Forest Types





- Developed classification of 14 Categories and 78 Types
- Forest Area + Growing Stock and 4 "voluntary" indicators

















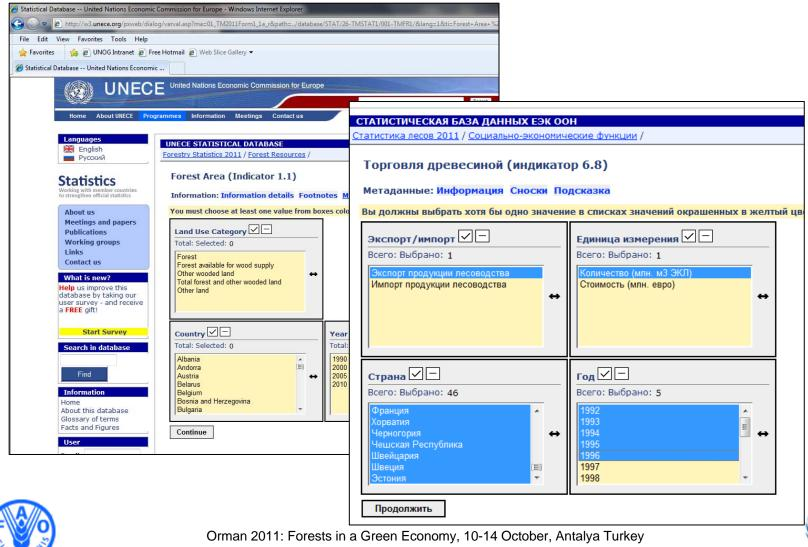
Communication

- Reports
- Releases
- Presentations
- Educational tool-kit
- Interactive database
- Follow-up discussions
- European Forest Outlook Study II





Interactive Database







www.unece.org/timber

www.fao.org/forestry

www.foresteurope.org









Orman 2011: Forests in a Green Economy, 10-14 October, Antalya Turkey



Thank You

roman.michalak@unece.org